Day 1: Hospital Sketches, Chapter III: "A Day"

Begin lesson

Card 1 of 18



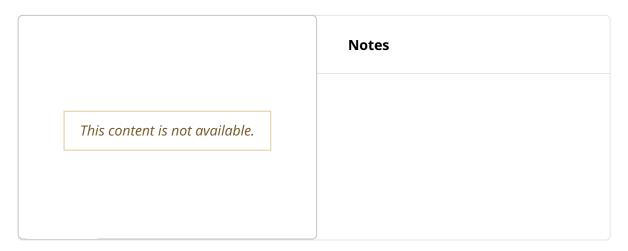
Before the Lesson

Card 2 of 18




Anchor Text

Card 3 of 18



Student Notes Sheet

Card 4 of 18



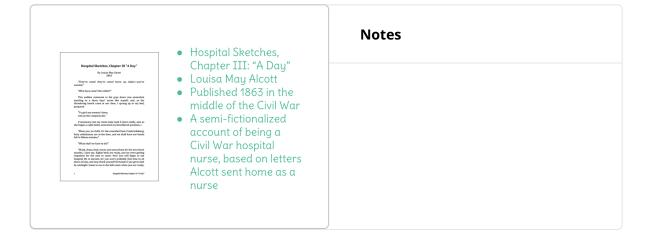
Getting Started

Card 5 of 18

	Notes
Getting Started	

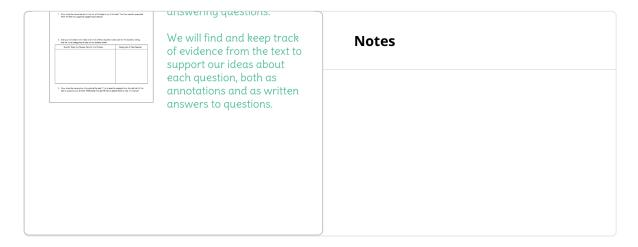
Introduction 1 of 2

Card 6 of 18



Introduction 2 of 2

Card 7 of 18



Exploring the Text

Card 8 of 18

	Notes
Exploring the Text	
Exploring the rext	

Supporting Question 1

Card 9 of 18

How does the nurse feel about her job at the beginning of the day? Find two specific examples from the first two pages to support	Notes
your answer.	

Supporting Question 2

Card 10 of 18

Use your annotations to make a list of the ways the nurses care for the soldiers. Using this list, what categories of care do the soldiers need?	Notes

Supporting Question 3

Card 11 of 18

Re-read pages 4 & 5 and find two places where the nurse shows confidence or mental strength. What causes this growth for her? What do these changes from the beginning of the day for her character tell us about nursing?

Ν	ote
	OLC.

Supporting Question 4

Card 12 of 18

Reread both the second-to-last-paragraph of the story about the men eating supper (p. 14-15) and the paragraph about the chaplain (p.7). Based on what each character says and does, what sort of care does each character believe the men need?

Notes

Supporting Question 5

Card 13 of 18

Whose approach is closer to that of nurse, the matron's or the Chaplain's? Find an example to	Notes
support your answer and explain how it fits with the approach. How does Alcott show this approach is helpful?	

Supporting Question 6

Card 14 of 18

How would the story be different if we had only one of these characters? What purpose does this contrast in philosophies serve in helping us	Notes
understand Alcott's view of nursing?	

Focus Question

Card 15 of 18

	Notes
Focus Question	

Focus Question

Card 16 of 18

What messages does Alcott send about nursing through her development of characters?	Notes

After the Lesson

Card 17 of 18

After the Lesson

Comprehension Skill Video

Card 18 of 18

